QUEST 2 LED L 14950LM I CL. IP66 830 SP10KV (109W)

DETAILED CARD





TECHNICAL PARAMETERS

Index:	699429
Ingress protection:	IP66
Impact resistance:	IK09
Rated power of the luminaire [W]*:	109
Luminous flux [lm]*:	14950
Colour temperature [K]:	3000
Colour rendering index:	80
SDCM:	≤3
Electrical protection class:	1
Energy efficiency class:	С

CHARACTERISTICS

High-quality floodlight with inbuilt LED source. The body is made of die-cast aluminium, powder coated in anthracite grey (RAL 7016), and the mounting bracket is made of black-painted steel. The diffuser is made of 5 mm thick tempered glass. It is equipped with directional lens matrices with 3 different light distributions: symmetrical (120°), asymmetric narrow ASN and asymmetric wide ASW. Non-corrosive mounting bracket allowing for adjustment angles between -140° to +185°. The luminaire is available in 2 sizes: M and L. Standard equipped with 0.1m long H07RN-F cable and IP66 quick connector. Wide range of accessories available: protective net, grip for the lighting pole, wall bracket.

APPLICATION

The fitting is dedicated for lighting elevations and billboards.



QUEST 2 LED L 14950LM I CL. IP66 830 SP10KV (109W)

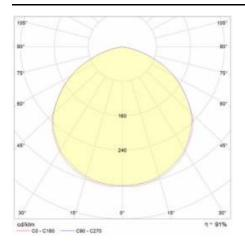
DETAILED CARD

TECHNICAL PARAMETERS TABLE

Index:	699429
Light source:	LED
Rated power of the luminaire [W]:	109
Supply voltage [V]:	220 - 240
Frequency [Hz]:	50 - 60
Luminous flux [Im]:	14950
Luminous efficacy [lm/W]:	137
Energy efficiency class:	С
Electrical protection class:	1
Colour temperature [K]:	3000
Colour rendering index:	80
SDCM:	≤3
Beam angle [°]:	120
Light distribution type:	symmetric 120°
Surge protection [kV]:	10
Diffuser material:	glass
Diffuser type:	transparent
Material of the body:	aluminium
Colour of the body:	anthracite grey
The number of implement units:	1
Version:	L

Dimensions (H/W/T/S) [mm]:	415/424/37	
Impact resistance:	IK09	
Ingress protection:	IP66	
Mounting version:	surface	
Working temperature [°C]:	from -20 to +35	
Lateral surface (SCx) [m2]:	0.180	
Net weight [kg]:	5.200	
LED lifespan L70B50 [h]:	125000	
LED lifespan L80B20 [h]:	79000	
LED lifespan L90B10 [h]:	38000	
Cable length [m]:	0.90	
Mark D:	yes	
Additional accessories:	protective grid, pole mount, wall mount	
Photobiological safety:	Risk Group 1 (no photobiological hazard under normal behavioral limitation)	
Warranty [years]:	5	
CE certificate:	86/2021	
PZH certificate:	B-BK-60212-0480/21	
Environmental Product Declaration (EPD):	<u>816/2025</u>	
Manual:	Download PDF	
Plik LDT:	Download	

LIGHT CURVES



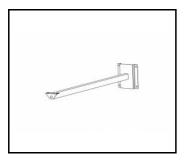


QUEST 2 LED L 14950LM I CL. IP66 830 SP10KV (109W)

DETAILED CARD

ACCESSORIES AVAILABLE

index	Name
559938	QUEST PLUS LED M/L wall holder RAL9006
699993	QUEST 2 LED M - recessed frame
699986	QUEST 2 LED L - recessed frame
699962	QUEST 2 LED L protective grid RAL7016
699979	QUEST 2 LED M protective grid RAL7016
965913	QUEST 2 LED M/L MAX wall mount RAL7016
567728	QUEST 2 LED M/L Pole holder



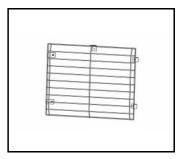
QUEST PLUS LED M/L wall holder RAL9006 (559938)



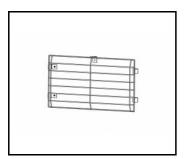
QUEST 2 LED M - recessed frame (699993)



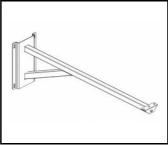
QUEST 2 LED L - recessed frame (699986)



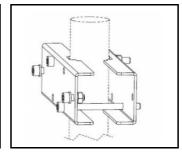
QUEST 2 LED L protective grid RAL7016 (699962)



QUEST 2 LED M protective grid RAL7016 (699979)



QUEST 2 LED M/L MAX wall mount RAL7016 (965913)



QUEST 2 LED M/L Pole holder (567728)

Card creation date: 10 July 2025

The company reserves the right to make design changes or upgrades in the presented product. Product data sheet does not constitute an offer. * Parameter tolerance is +/- 10%

