
### CONTRA PLUS LED 1195X295MM MULTI 3200-4900LM 840/830 IP44/IP20 II CL. MAT PMMA 26-39W

**DETAILED CARD** 





### **TECHNICAL PARAMETERS**

**Index:** 375651

Rated power [W] - range: 26-39

Luminous flux of the luminaire [lm] -

range:

Colour temperature [K] - range: 4000/3000

3200-4900

Ingress protection: IP44/IP20

Impact resistance: IK03

Colour rendering index: 80

Energy efficiency class:

Material of the body: coated aluminium

Diffuser material: PMMA

#### **CHARACTERISTICS**

Contra Plus LED versatile LED panel characterised by its low, slim profile and elegant design. Adapted for flush-mounted installation in modular ceilings, surface-mounted or suspended using an additional frame (available as an accessory). Luminaire with integrated energy-saving LED module, made of white painted aluminium profile, equipped with structured multi-layer PMMA MAT or PRM shade for perfect light diffusion. MULTI version. Choose from 2 light colours (3000K and 4000K) and 8 brightness levels in one LED panel thanks to the built-in switch.

### **APPLICATION**

The luminaire is intended for indoor use in office (offices, conference rooms) or representative use (hotels, restaurants); illumination of public facilities, including hospitals, educational facilities, offices, halls, garages, passageways, warehouses, shops, as well as in the food industry and food-related retail and service facilities. The unique design and excellent light performance enable CONTRA PLUS LED to be used as the main source of light, also for work that requires visual focus. The lamp is suitable for both new applications and the replacement of traditional T8 and T5 luminaires with energy-efficient LED solutions.



# CONTRA PLUS LED 1195X295MM MULTI 3200-4900LM 840/830 IP44/IP20 II CL. MAT PMMA 26-39W

**DETAILED CARD** 

### **TECHNICAL PARAMETERS TABLE**

Index:	375651
EAN:	5905963375651
Light source:	LED
Rated power [W] - range:	26-39
Luminous flux of the luminaire [lm] - range:	3200-4900
Colour temperature [K] - range:	4000/3000
Supply voltage [V]:	220-240
Frequency [Hz]:	50-60
Luminous efficacy [lm/W]:	123
Energy efficiency class:	D
Electrical protection class:	II
Colour rendering index:	80
Beam angle [°]:	110
Surge protection [kV]:	1
Diffuser material:	PMMA
Diffuser type:	matt
Diffuser colour:	milky
Optics material:	PMMA
Optics:	lens
Material of the body:	coated aluminium

Colour of the body:	white	
Dimensions (H/W/T/S) [mm]:	1195/295/39	
Impact resistance:	IK03	
Ingress protection:	IP44/IP20	
Mounting version:	podtynkowy, natynkowy z akcesorium, zwieszany z akcesorium	
Working temperature [°C]:	from 0 to +35	
Dimensions of single box [mm]:	1260	
Number on the palette [pcs]:	50	
Net weight [kg]:	1.200	
Category type:	troffers	
LED lifespan L70B50 [h]:	228000	
<b>LED lifespan L80B20 [h]:</b> 143000		
LED lifespan L90B10 [h]:	68000	
Light distribution type:	lambertian	
Additional accessories:	ramka natynkowa, system zwieszania	
Warranty [years]:	5	
CE certificate:	105/2024	
Manual:	Download PDF	
Plik LDT:	Download	



## CONTRA PLUS LED 1195X295MM MULTI 3200-4900LM 840/830 IP44/IP20 II CL. MAT PMMA 26-39W

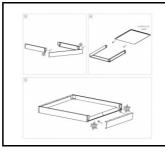
**DETAILED CARD** 

### **ACCESSORIES AVAILABLE**

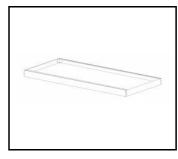
index	Name
999543	Plasterboard recessing kit 630x630 white (steel version)
374715	CONTRA LED surface-mounted frame CLICK 600x600x65mm
374708	CONTRA LED surface-mounted frame CLICK 1200x300x65mm
374692	CONTRA LED suspension system 1200x300
374685	CONTRA LED suspension system 600x600
374838	CONTRA LED MOUNTING CLIPS IN KG (4PCS)
374845	Frame adapter KG 635x635 WHITE
374852	Frame adapter KG 1235x335 WHITE
998966	Frame steel white structure RAL9016 600x600 SM "well effect"
374722	CONTRA LED suspension system 600x600 DALI
374739	CONTRA LED - suspension system 1200x300 DALI



Plasterboard recessing kit 630x630 white (steel version) (999543)




CONTRA LED surface-mounted frame CLICK 600x600x65mm (374715)



CONTRA LED surface-mounted frame CLICK 1200x300x65mm (374708)



CONTRA LED suspension system 1200x300 (374692)



Frame steel white structure RAL9016 600x600 SM "well effect" (998966)

Card creation date: 18 July 2025

The company reserves the right to make design changes or upgrades in the presented product. Product data sheet does not constitute an offer. \* Parameter tolerance is +/- 10%

