TERRA 3 LED Z 595X595MM X2 3000LM 840 WHITE MAT (20W)

DETAILED CARD





TECHNICAL PARAMETERS

Index: 440076

Rated power of the luminaire [W]*: 20

Luminous flux [lm]*: 3000

Colour temperature [K]: 4000

Colour rendering index: 80

Material of the body: powder coated steel

Colour of the body: white mat

Dimensions (H/W/T/S) [mm]: 595/595/38

Mounting version: suspended

Energy efficiency class: C

CHARACTERISTICS

A luminaire equipped with energy-efficient LED modules characterised by high luminous flux. The low side profile provides an aesthetically pleasing, timeless appearance. Robust, compact construction. Made of powder-coated steel sheet. Patented high-performance HE reflector guarantees high efficiency while effectively eliminating glare.

APPLICATION

The versatile luminaire is designed for indoor use in offices or general utility rooms. Its high luminous parameters make it suitable as the main source of light and conducive to work requiring visual focus. The luminaire is suitable for both new applications and the replacement of traditional fluorescent lamps with energy-efficient LED solutions.



TERRA 3 LED Z 595X595MM X2 3000LM 840 WHITE MAT (20W)

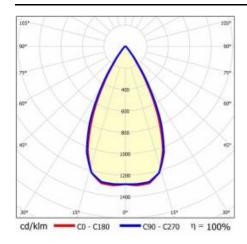
DETAILED CARD

TECHNICAL PARAMETERS TABLE

Index:	440076
EAN:	5905963440076
Light source:	LED
Rated power of the luminaire [W]:	20
Luminous flux [lm]:	3000
Luminous efficacy [lm/W]:	150
Ingress protection:	IP20
Energy efficiency class:	С
Electrical protection class:	II
Colour temperature [K]:	4000
Colour rendering index:	80
Beam angle [°]:	60
Diffuser material:	PC
Diffuser type:	matrix led
Diffuser colour:	transparent
Optics material:	PC
Optics:	lens
Material of the body:	powder coated steel

Dimensions (H/W/T/S) [mm]: 595/595/38 Mounting version: suspended Number on the palette [pcs]: 40 Net weight [kg]: 4.200 Category type: troffers Version: 2x1 Mounting dimensions [mm]: 160 Light distribution type: symmetric	
Number on the palette [pcs]: Net weight [kg]: Category type: Version: Mounting dimensions [mm]: 40 4.200 troffers 2x1 Mounting dimensions [mm]:	
Net weight [kg]: Category type: Version: Mounting dimensions [mm]: 4.200 troffers 2x1 Mounting dimensions [mm]:	
Category type: troffers Version: 2x1 Mounting dimensions [mm]: 160	
Version: 2x1 Mounting dimensions [mm]: 160	
Mounting dimensions [mm]: 160	
Light distribution type: symmetric	
, , , , , , , , , , , , , , , , , , ,	
Working temperature [°C]: from -20 to +35	
LED lifespan L70B50 [h]: 150000	
LED lifespan L80B20 [h]: 100000	
LED lifespan L90B10 [h]: 50000	
Warranty [years]: 5	
CE certificate: 62/2025	
Manual: Download PDF	
Plik LDT: <u>Download</u>	

LIGHT CURVES



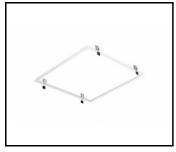


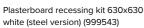
TERRA 3 LED Z 595X595MM X2 3000LM 840 WHITE MAT (20W)


DETAILED CARD

ACCESSORIES AVAILABLE

index	Name
999543	Plasterboard recessing kit 630x630 white (steel version)
374845	Frame adapter KG 635x635 WHITE
998966	Frame steel white structure RAL9016 600x600 SM "well effect"







Frame steel white structure RAL9016 600x600 SM "well effect" (998966)

