
## TERRA 3 LED Z 595X300MM X2 2550LM 830 BLACK MATT STRUCTURE (20W)

**DETAILED CARD** 





### **TECHNICAL PARAMETERS**

**Index:** 440779

Rated power of the luminaire [W]\*: 20

Luminous flux [lm]\*: 2550

Colour temperature [K]: 3000

Colour rendering index: 80

Material of the body: powder coated steel

Colour of the body: czarny mat struktura

**Dimensions (H/W/T/S) [mm]:** 595/300/38

Mounting version: suspended

Energy efficiency class: D

#### **CHARACTERISTICS**

A luminaire equipped with energy-efficient LED modules characterised by high luminous flux. The low side profile provides an aesthetically pleasing, timeless appearance. Robust, compact construction. Made of powder-coated steel sheet. Patented high-performance HE reflector guarantees high efficiency while effectively eliminating glare.

### **APPLICATION**

The versatile luminaire is designed for indoor use in offices or general utility rooms. Its high luminous parameters make it suitable as the main source of light and conducive to work requiring visual focus. The luminaire is suitable for both new applications and the replacement of traditional fluorescent lamps with energy-efficient LED solutions.



# TERRA 3 LED Z 595X300MM X2 2550LM 830 BLACK MATT STRUCTURE (20W)

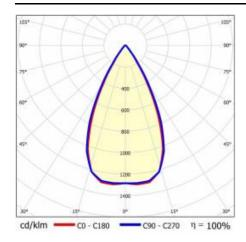
**DETAILED CARD** 

### **TECHNICAL PARAMETERS TABLE**

440779
5905963440779
LED
20
2550
128
IP20
D
II
3000
80
60
PC
matrix led
transparent
PC
lens
powder coated steel

0.1 (1) 1.1	
Colour of the body:	czarny mat struktura
Dimensions (H/W/T/S) [mm]:	595/300/38
Mounting version:	suspended
Number on the palette [pcs]:	60
Net weight [kg]:	3.400
Category type:	troffers
Version:	2x1
Mounting dimensions [mm]:	350/60
Light distribution type:	symmetric
Working temperature [°C]:	from -20 to +35
LED lifespan L70B50 [h]:	150000
LED lifespan L80B20 [h]:	100000
LED lifespan L90B10 [h]:	50000
Warranty [years]:	5
CE certificate:	<u>62/2025</u>
Manual:	Download PDF
Plik LDT:	Download

### **LIGHT CURVES**



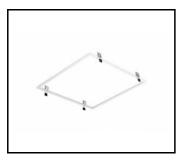


# TERRA 3 LED Z 595X300MM X2 2550LM 830 BLACK MATT STRUCTURE (20W)


**DETAILED CARD** 

#### **ACCESSORIES AVAILABLE**

index	Name
999543	Plasterboard recessing kit 630x630 white (steel version)
374845	Frame adapter KG 635x635 WHITE
998966	Frame steel white structure RAL9016 600x600 SM "well effect"







Frame steel white structure RAL9016 600x600 SM "well effect" (998966)

Card creation date: 01 July 2025



