TERRA 3 LED Z 1195X230MM X2 2900LM 830 WHITE GLOSS (20W)

DETAILED CARD





TECHNICAL PARAMETERS

Index: 441530

Rated power of the luminaire [W]*: 20

Luminous flux [lm]*: 2900

Colour temperature [K]: 3000

Colour rendering index: 80

Material of the body: powder coated steel

Colour of the body: white gloss

Dimensions (H/W/T/S) [mm]: 1195/230/38

Mounting version: suspended

Energy efficiency class: C

CHARACTERISTICS

A luminaire equipped with energy-efficient LED modules characterised by high luminous flux. The low side profile provides an aesthetically pleasing, timeless appearance. Robust, compact construction. Made of powder-coated steel sheet. Patented high-performance HE reflector guarantees high efficiency while effectively eliminating glare.

APPLICATION

The versatile luminaire is designed for indoor use in offices or general utility rooms. Its high luminous parameters make it suitable as the main source of light and conducive to work requiring visual focus. The luminaire is suitable for both new applications and the replacement of traditional fluorescent lamps with energy-efficient LED solutions.



TERRA 3 LED Z 1195X230MM X2 2900LM 830 WHITE GLOSS (20W)

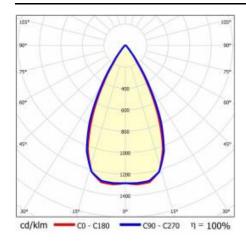
DETAILED CARD

TECHNICAL PARAMETERS TABLE

Index:	441530	
EAN:	5905963441530	
Light source:	LED	
Rated power of the luminaire [W]:	20	
Luminous flux [Im]:	2900	
Luminous efficacy [lm/W]: 145		
Ingress protection:	IP20	
Energy efficiency class:		
Electrical protection class:		
Colour temperature [K]: 3000		
Colour rendering index: 80		
Beam angle [°]: 60		
Diffuser material:	PC	
Diffuser type: matrix led		
Diffuser colour: transparent		
Optics material: PC		
Optics: lens		
Material of the body:	powder coated steel	

Colour of the body:	white close	
Colour of the body:	white gloss	
Dimensions (H/W/T/S) [mm]:	1195/230/38	
Mounting version:	suspended	
Number on the palette [pcs]:	45	
Net weight [kg]:	4.400	
Category type: troffers		
Version: 2x1		
Mounting dimensions [mm]: 600/60		
Light distribution type: symmetric		
Working temperature [°C]:	from -20 to +35	
LED lifespan L70B50 [h]:	150000	
LED lifespan L80B20 [h]:	100000	
LED lifespan L90B10 [h]:	50000	
Warranty [years]: 5		
CE certificate: <u>62/2025</u>		
Manual:	Download PDF	
Plik LDT:	Download	

LIGHT CURVES



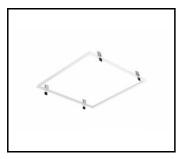


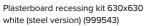
TERRA 3 LED Z 1195X230MM X2 2900LM 830 WHITE GLOSS (20W)


DETAILED CARD

ACCESSORIES AVAILABLE

 index	Name
999543	Plasterboard recessing kit 630x630 white (steel version)
374845	Frame adapter KG 635x635 WHITE
998966	Frame steel white structure RAL9016 600x600 SM "well effect"







Frame steel white structure RAL9016 600x600 SM "well effect" (998966)

Card creation date: 01 July 2025



