**DETAILED CARD** 



#### **TECHNICAL PARAMETERS**

**Index:** 980664

Rated power of the luminaire [W]\*: 109

Luminous flux [lm]\*: 17500

Frequency [Hz]: 50-60

Energy efficiency class:

Electrical protection class:

Colour temperature [K]: 4000

Ingress protection: IP40

Mounting version: surface, suspended

#### **CHARACTERISTICS**

LINEA S LED is a surface-mounted and suspended light line system, representing a new generation of lamps dedicated to LED technology. The innovative connection system and loop-through cabling enables lamps to be quickly connected to form a light line and allows flexible replacement of light modules to suit current needs. The design used allows for easy assembly and power connection. The steel body, designed from the ground up, ensures the lamp's strength and robustness, while the narrow side profile allows installation in hard-to-reach areas. Diodes from a renowned manufacturer and new LED modules contribute to the very high luminous efficiency.

#### **APPLICATION**

A versatile LED lamp for indoor use, particularly suitable for lighting large-scale commercial, manufacturing and warehouse facilities.



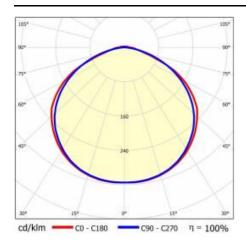
**DETAILED CARD** 

#### **TECHNICAL PARAMETERS TABLE**

| Index:                            | 980664    |
|-----------------------------------|-----------|
| <b>EAN:</b> 5905963980664         |           |
| Rated power of the luminaire [W]: | 109       |
| Luminous flux [Im]:               | 17500     |
| AC voltage range [V]:             | 220-240   |
| Frequency [Hz]:                   | 50-60     |
| Luminous efficacy [lm/W]:         | 161       |
| Energy efficiency class:          | В         |
| Electrical protection class:      | 1         |
| Colour temperature [K]:           | 4000      |
| Colour rendering index:           | 80        |
| SDCM:                             | ≤3        |
| LED lifespan L70B50 [h]:          | 196000    |
| LED lifespan L80B20 [h]:          | 123000    |
| LED lifespan L90B10 [h]:          | 60000     |
| Beam angle [°]:                   | 120       |
| Light distribution type:          | symmetric |
| Diffuser material:                | PC        |

| Material of the body:          | Steel   |  |
|--------------------------------|---|--|
| Colour of the body:            | white   |  |
| Dimensions (H/W/T/S) [mm]:     | 1764/53/26  |  |
| Ingress protection:            | IP40  |  |
| Mounting version:              | surface, suspended  |  |
| Working temperature [°C]:      | from -20 to +35   |  |
| DIMM DALI:                     | yes   |  |
| Cable length [m]:              | 0.30  |  |
| Dimensions of single box [mm]: | 1764/67/50  |  |
| Number on the palette [pcs]:   | 104   |  |
| Net weight [kg]:               | 1.900   |  |
| Diffuser type:                 | transparent   |  |
| Warranty [years]:              | 5   |  |
| CE certificate:                | 46/2025   |  |
| ENEC Certificate:              | 0331/ENEC/23  |  |
| HACCP:                         | 852/2004  |  |
| Manual:                        | Download PDF  |  |
| Photobiological safety:        | Risk Group 1 (no photobiological<br>hazard under normal behavioral<br>limitation) |  |

#### **LIGHT CURVES**





**DETAILED CARD** 

#### **ACCESSORIES AVAILABLE**

| index  | Name   |
|--------|--|
| 980039 |  |
| 980060 | LINEA S LED masking 1764mm   |
| 980077 | LINEA S LED – end cap IP40 push-in  LINEA S LED hang 3m                    |
| 980077 | -  |
| 980930 | LINEA S LED DWG horsel 1176 mm   |
|        | LINEA S LED PVC bezel 1176mm   |
| 981159 | LINEA S LED - PVC grille 1764mm  |
| 981388 | LINEA S LED power set 11P  |
| 981166 | LINEA S LED – end cap IP40 for screws                                      |
| 981258 | LINEA S LED 588mm universal module 4P                                      |
| 980947 | LINEA S LED metal grille 1176mm  |
| 980985 | LINEA S LED metal grille 588mm   |
| 980992 | LINEA S LED - PVC grille 588mm   |
| 981173 | LINEA S LED hang 1.5m  |
| 980954 | Linea S LED surface mount bracket  |
| 981418 | LINEA S LED pendant sm 1.5   |
| 981425 | LINEA S LED chain pendant  |
| 980978 | Linea S LED power set 7P   |
| 980961 | LINEA S LED pendant sm 3m  |
| 981401 | LINEA S LED IP40 connection bezel  |
| 981715 | LINEA S LED 1176mm module IoT BT HTR PIR DIMM 8(12)m                       |
| 981906 | LINEA S LED 588mm module IoT BT HTR PIR DIMM 12(15)m                       |
| 981227 | LINEA S LED 588mm AW DOT CS 2W 1h NM AT                                    |
| 981234 | LINEA S LED 588mm AW DOT CSC 2W 1h NM AT                                   |
| 981241 | LINEA S LED 588mm AW DOT CSO 2W 1h NM AT                                   |
| 981265 | LINEA S LED 588mm - 1xEXPO ADJUST 2050lm zoom 22-55st. WHITE 840 20W       |
| 981272 | LINEA S LED 588mm - 1xEXPO ADJUST 2050lm DALI zoom 22-55st.WHITE 840 20W   |
| 981289 | LINEA S LED 1176mm - 2xEXPO ADJUST 2050lm zoom 22-55st. WHITE 840 20W      |
| 981296 | LINEA S LED 1176mm - 2xEXPO ADJUST 2050lm DALI zoom 22-55st. WHITE 840 20W |











**DETAILED CARD** 

LINEA S LED masking 1764mm (980039)

LINEA S LED – end cap IP40 pushin (980060)

LINEA S LED power set 5P (980084)

LINEA S LED PVC bezel 1176mm (980930)



LINEA S LED - PVC grille 1764mm (981159)



LINEA S LED power set 11P (981388)



LINEA S LED metal grille 1176mm (980947)



LINEA S LED metal grille 588mm (980985)



LINEA S LED - PVC grille 588mm (980992)



LINEA S LED hang 1.5m (981173)




Linea S LED surface mount bracket (980954)




LINEA S LED chain pendant (981425)




Linea S LED power set 7P (980978)



LINEA S LED 588mm AW DOT CS 2W 1h NM AT (981227)



LINEA S LED 588mm AW DOT CSC 2W 1h NM AT (981234)



LINEA S LED 588mm AW DOT CSO 2W 1h NM AT (981241)



LINEA S LED 588mm - 1xEXPO ADJUST 2050lm zoom 22-55st. WHITE 840 20W (981265)



LINEA S LED 588mm - 1xEXPO ADJUST 2050lm DALI zoom 22-55st.WHITE 840 20W (981272)



LINEA S LED 1176mm - 2xEXPO ADJUST 2050lm zoom 22-55st. WHITE 840 20W (981289)



LINEA S LED 1176mm - 2xEXPO ADJUST 2050lm DALI zoom 22-55st. WHITE 840 20W (981296)



**DETAILED CARD** 

Card creation date: 02 July 2025

The company reserves the right to make design changes or upgrades in the presented product. Product data sheet does not constitute an offer. \* Parameter tolerance is +/- 10%



This product is a subject to electric and electronic waste equipment regulations (WEEE).