### TERRA 3 LED P 1195X295MM X2 3500LM 840 WHITE MAT (25W)

**DETAILED CARD** 



### **TECHNICAL PARAMETERS**

Index: 420085

Rated power of the luminaire [W]\*: 25

Luminous flux [lm]\*: 3500

Colour temperature [K]: 4000

Colour rendering index: 80

Material of the body: powder coated steel

Colour of the body: white mat

**Dimensions (H/W/T/S) [mm]:** 1195/295/32

Mounting version: recessed

Energy efficiency class: D

### **CHARACTERISTICS**

A luminaire equipped with energy-efficient LED modules characterised by high luminous flux. The low side profile provides an aesthetically pleasing, timeless appearance. Robust, compact construction. Made of powder-coated steel sheet. Patented high-performance HE reflector guarantees high efficiency while effectively eliminating glare.

### **APPLICATION**

The versatile luminaire is designed for indoor use in offices or general utility rooms. Its high luminous parameters make it suitable as the main source of light and conducive to work requiring visual focus. The luminaire is suitable for both new applications and the replacement of traditional fluorescent lamps with energy-efficient LED solutions.



# TERRA 3 LED P 1195X295MM X2 3500LM 840 WHITE MAT (25W)

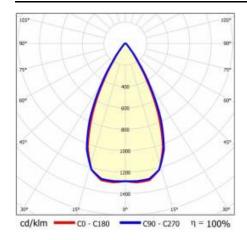
**DETAILED CARD** 

### **TECHNICAL PARAMETERS TABLE**

Index:       420085         EAN:       5905963420085         Light source:       LED         Rated power of the luminaire [W]:       25         Luminous flux [Im]:       3500
Light source: LED  Rated power of the luminaire [W]: 25
Rated power of the luminaire [W]: 25
Luminous flux [lm]: 3500
Luminous efficacy [lm/W]: 140
Ingress protection: IP20
Energy efficiency class: D
Electrical protection class:
Colour temperature [K]: 4000
Colour rendering index: 80
Beam angle [°]: 60
Diffuser material: PC
Diffuser type: matrix led
Diffuser colour: transparent
Optics material: PC

Material of the body:	powder coated steel
Colour of the body:	white mat
Dimensions (H/W/T/S) [mm]:	1195/295/32
Mounting version:	recessed
Number on the palette [pcs]:	60
Net weight [kg]:	1.750
Category type:	troffers
Version:	2x1
Light distribution type:	symmetric
LED lifespan L70B50 [h]:	150000
LED lifespan L80B20 [h]:	100000
LED lifespan L90B10 [h]:	50000
Warranty [years]:	5
CE certificate:	60/2025
Manual:	Download PDF
Plik LDT:	Download

### **LIGHT CURVES**

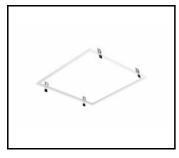


## TERRA 3 LED P 1195X295MM X2 3500LM 840 WHITE MAT (25W)


**DETAILED CARD** 

### **ACCESSORIES AVAILABLE**

index	Name
999543	Plasterboard recessing kit 630x630 white (steel version)
374845	Frame adapter KG 635x635 WHITE
998966	Frame steel white structure RAL9016 600x600 SM "well effect"







Frame steel white structure RAL9016 600x600 SM "well effect" (998966)

Card creation date: 01 July 2025



