
TERRA 3 LED P 595X595MM X2 5150LM 830 BLACK MATT STRUCTURE (45W)

DETAILED CARD





TECHNICAL PARAMETERS

Index: 418921

Rated power of the luminaire [W]*: 45

Luminous flux [lm]*: 5150

Colour temperature [K]: 3000

Colour rendering index: 80

Material of the body: powder coated steel

Colour of the body: black mat

Dimensions (H/W/T/S) [mm]: 595/595/32

Mounting version: recessed

Energy efficiency class:

CHARACTERISTICS

A luminaire equipped with energy-efficient LED modules characterised by high luminous flux. The low side profile provides an aesthetically pleasing, timeless appearance. Robust, compact construction. Made of powder-coated steel sheet. Patented high-performance HE reflector guarantees high efficiency while effectively eliminating glare.

APPLICATION

The versatile luminaire is designed for indoor use in offices or general utility rooms. Its high luminous parameters make it suitable as the main source of light and conducive to work requiring visual focus. The luminaire is suitable for both new applications and the replacement of traditional fluorescent lamps with energy-efficient LED solutions.



TERRA 3 LED P 595X595MM X2 5150LM 830 BLACK MATT STRUCTURE (45W)

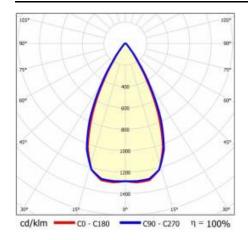
DETAILED CARD

TECHNICAL PARAMETERS TABLE

Index:		
Light source: Rated power of the luminaire [W]: Luminous flux [Im]: Luminous efficacy [Im/W]: Ingress protection: Energy efficiency class: Electrical protection class: Il Colour temperature [K]:	Index:	418921
Rated power of the luminaire [W]: 45 Luminous flux [Im]: 5150 Luminous efficacy [Im/W]: 114 Ingress protection: IP20 Energy efficiency class: F Electrical protection class: II Colour temperature [K]: 3000	EAN:	5905963418921
Luminous flux [Im]: 5150 Luminous efficacy [Im/W]: 114 Ingress protection: IP20 Energy efficiency class: F Electrical protection class: II Colour temperature [K]: 3000	Light source:	LED
Luminous efficacy [lm/W]: 114 Ingress protection: IP20 Energy efficiency class: F Electrical protection class: II Colour temperature [K]: 3000	Rated power of the luminaire [W]:	45
Ingress protection: Energy efficiency class: Electrical protection class: Colour temperature [K]: IP20 F 3000	Luminous flux [lm]:	5150
Energy efficiency class: Electrical protection class: Colour temperature [K]: F 3000	Luminous efficacy [lm/W]:	114
Electrical protection class: Colour temperature [K]: 3000	Ingress protection:	IP20
Colour temperature [K]: 3000	Energy efficiency class:	F
	Electrical protection class:	II
Colour rendering index: 80	Colour temperature [K]:	3000
	Colour rendering index:	80
Beam angle [°]: 60	Beam angle [°]:	60
Diffuser material: PC	Diffuser material:	PC
Diffuser type: matrix led	Diffuser type:	matrix led
Diffuser colour: transparent	Diffuser colour:	transparent
Optics material: PC	Optics material:	PC
	Optics:	lens

Material of the body:	powder coated steel	
Colour of the body:	black mat	
Dimensions (H/W/T/S) [mm]:	595/595/32	
Mounting version:	recessed	
Number on the palette [pcs]:	40	
Net weight [kg]:	1.800	
Category type:	troffers	
Version:	2x1	
Light distribution type:	symmetric	
LED lifespan L70B50 [h]:	150000	
LED lifespan L80B20 [h]:	100000	
LED lifespan L90B10 [h]:	50000	
Warranty [years]:	5	
CE certificate:	60/2025	
Manual:	Download PDF	
Plik LDT:	Download	

LIGHT CURVES

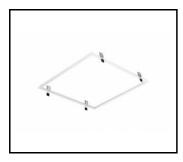


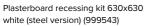
TERRA 3 LED P 595X595MM X2 5150LM 830 BLACK MATT STRUCTURE (45W)


DETAILED CARD

ACCESSORIES AVAILABLE

index	Name
999543	Plasterboard recessing kit 630x630 white (steel version)
374845	Frame adapter KG 635x635 WHITE
998966	Frame steel white structure RAL9016 600x600 SM "well effect"







Frame steel white structure RAL9016 600x600 SM "well effect" (998966)

Card creation date: 01 July 2025

The company reserves the right to make design changes or upgrades in the presented product. Product data sheet does not constitute an offer. * Parameter tolerance is +/-10%



Page 3/3