
TERRA 3 LED P 595X295MM X2 2200LM 840 WHITE GLOSS (14W)

DETAILED CARD





TECHNICAL PARAMETERS

Index: 418389

Rated power of the luminaire [W]*: 14

Luminous flux [lm]*: 2200

Colour temperature [K]: 4000

Colour rendering index: 80

Material of the body: powder coated steel

Colour of the body: white gloss

Dimensions (H/W/T/S) [mm]: 595/295/32

Mounting version: recessed

Energy efficiency class: C

CHARACTERISTICS

A luminaire equipped with energy-efficient LED modules characterised by high luminous flux. The low side profile provides an aesthetically pleasing, timeless appearance. Robust, compact construction. Made of powder-coated steel sheet. Patented high-performance HE reflector guarantees high efficiency while effectively eliminating glare.

APPLICATION

The versatile luminaire is designed for indoor use in offices or general utility rooms. Its high luminous parameters make it suitable as the main source of light and conducive to work requiring visual focus. The luminaire is suitable for both new applications and the replacement of traditional fluorescent lamps with energy-efficient LED solutions.



TERRA 3 LED P 595X295MM X2 2200LM 840 WHITE GLOSS (14W)

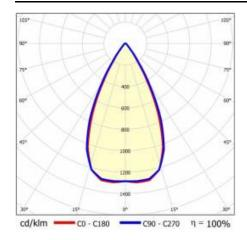
DETAILED CARD

TECHNICAL PARAMETERS TABLE

Index:	418389
EAN:	5905963418389
Light source:	LED
Rated power of the luminaire [W]:	14
Luminous flux [Im]:	2200
Luminous efficacy [lm/W]:	157
Ingress protection:	IP20
Energy efficiency class:	С
Electrical protection class:	II
Colour temperature [K]:	4000
Colour rendering index:	80
Beam angle [°]:	60
Diffuser material:	PC
Diffuser type:	matrix led
Diffuser colour:	transparent
Optics material:	PC
Optics:	lens

Material of the body:	powder coated steel	
Colour of the body:	white gloss	
Dimensions (H/W/T/S) [mm]:	595/295/32	
Mounting version:	recessed	
Number on the palette [pcs]:	120	
Net weight [kg]:	0.950	
Category type:	troffers	
Version:	2x1	
Light distribution type:	symmetric	
LED lifespan L70B50 [h]:	150000	
LED lifespan L80B20 [h]:	100000	
LED lifespan L90B10 [h]:	50000	
Warranty [years]:	5	
CE certificate:	60/2025	
Manual:	Download PDF	
Plik LDT:	Download	

LIGHT CURVES

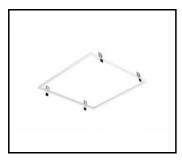


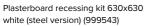
TERRA 3 LED P 595X295MM X2 2200LM 840 WHITE GLOSS (14W)


DETAILED CARD

ACCESSORIES AVAILABLE

 index	Name
999543	Plasterboard recessing kit 630x630 white (steel version)
374845	Frame adapter KG 635x635 WHITE
998966	Frame steel white structure RAL9016 600x600 SM "well effect"







Frame steel white structure RAL9016 600x600 SM "well effect" (998966)

Card creation date: 01 July 2025



