ARTO 2 LED 3600LM RCR I CL. IP20 592X592X45MM 830 37W

DETAILED CARD





TECHNICAL PARAMETERS

Ingress protection: IP20

Rated power of the luminaire [W]*: 37

Luminous flux [lm]*: 3600

Colour temperature [K]: 3000

Colour rendering index: 80

SDCM: ≤ 3

Material of the body: powder coated steel

Diffuser material: PS

Diffuser type: OPAL

Mounting version: surface mounted; recessed mounted in modular ceiling possible

CHARACTERISTICS

Surface-mounted modular ceiling luminaire with integrated energy-efficient LED panel made of white powder-coated steel. Opalized polystyrene diffuser ensures uniform light distribution. The central part of the luminaire is a louver, which is a part of a modular ceiling. Thanks to it the luminaire perfectly fits into the interior decor.

APPLICATION

Multifunctional luminaire designed for surface mounting with the possibility of flush installation in modular ceilings in office, representative, or general utility rooms. It is also used as the main source of light. Luminaire is perfect for new applications as well as for replacing traditional fluorescent fixtures with energy-saving LED solutions.



ARTO 2 LED 3600LM RCR I CL. IP20 592X592X45MM 830 37W

DETAILED CARD

TECHNICAL PARAMETERS TABLE

| Index: | 021190 |
|-----------------------------------|---------------------|
| Light source: | LED module |
| Nominal power [W]: | 35 |
| Rated power of the luminaire [W]: | 37 |
| Supply voltage [V]: | 220 - 240 |
| Frequency [Hz]: | 50 - 60 |
| Luminous flux [lm]: | 3600 |
| Luminous efficacy [lm/W]: | 98 |
| Electrical protection class: | 1 |
| Colour temperature [K]: | 3000 |
| Colour rendering index: | 80 |
| SDCM: | ≤3 |
| Power factor: | 0.95 |
| Surge protection [kV]: | 2 |
| Diffuser material: | PS |
| Diffuser type: | OPAL |
| Diffuser colour: | white |
| Material of the body: | powder coated steel |
| Colour of the body: | white |

| Mounting dimensions [mm]: | 362 |
|----------------------------|---|
| Ingress protection: | IP20 |
| Mounting version: | surface mounted; recessed mounted in modular ceiling possible |
| Working temperature [°C]: | 35 |
| Motion sensor: | yes |
| Dimensions (H/W/T/S) [mm]: | 592/592/45 |
| Net weight [kg]: | 5.100 |
| Warranty [years]: | 5 |
| Category type: | troffers |
| AC voltage range [V]: | 198 - 264 |
| LED lifespan L70B50 [h]: | 116000 |
| LED lifespan L80B20 [h]: | 73000 |
| LED lifespan L90B10 [h]: | 36000 |
| Light distribution type: | lambertian |
| Warranty [years]: | 5 |
| CE certificate: | <u>253/2023</u> |
| Manual: | Download PDF |
| Plik LDT: | Download |

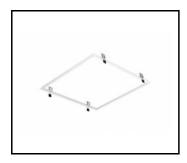


ARTO 2 LED 3600LM RCR I CL. IP20 592X592X45MM 830 37W


DETAILED CARD

ACCESSORIES AVAILABLE


| index | Name |
|--------|--|
| 999543 | Plasterboard recessing kit 630x630 white (steel version) |
| 998966 | Frame steel white structure RAL9016 600x600 SM "well effect" |
| 998973 | Frame steel white gloss RAL9016 600x600 SM "well effect" |



Plasterboard recessing kit 630x630 white (steel version) (999543)



Frame steel white structure RAL9016 600x600 SM "well effect" (998966)



Frame steel white gloss RAL9016 600x600 SM "well effect" (998973)

Card creation date: 13 May 2025

The company reserves the right to make design changes or upgrades in the presented product. Product data sheet does not constitute an offer. * Parameter tolerance is +/-10%

